

(Aill)



......

-











Hill



























Aim Technologies Pemberley House Staffordshire ST11 9DX United Kingdom Tel. (+44) 01782393843

www.aimtechnologies.com www.aimshop.com















# Racing Guide 2018

































	TFT Dash Loggers	MXS1.2 - MXP - MXG 1.2	12
	TFT Dashes	MXS 1.2 STRADA - MXP STRADA	20
	TFT Dash controllers	MXsI	24
8630	LCD Dash Loggers	MXL2 - MXm	28
0	Loggers	EVO4S - EVO5	34
	Lap timers	Solo 2 - Solo 2 DL	42

	Motorsport Cameras	SmartyCam HD Rev 2.1 SmartyCam GP HD Rev 2.1	48
GpS (UII)	Expansions	Channel Expansion - TC Hub LCU 01 - Memory Module Shift Light Module - GPS 08/R Module	58
	Dashes	GS-Dash Formula Steering Wheel Rev.3	70
	Kart Systems	MyChron 5 MyChron Expansion - IR Temp Kit Kart Steering Wheel	78
	OEM products		90
<ul> <li>3</li> <li>3</li> <li>5</li> <li>6</li> <li>6</li> <li>7</li> <li>8</li> <li>7</li> <li>8</li> <li>7</li> <li>8</li> <li>7</li> <li>8</li> <li>7</li> <li>8</li> <li>8</li> <li>8</li> <li>8</li> <li>8</li> <li>9</li> <li>9&lt;</li></ul>	Partnerships		95



#### The Company

AiM is today a key player in motor sports and race data acquisition technology. AiM core strength is its highly specialized technological background: more than 30 software/hardware developers and engineers on a total workforce of 80 people.

Completely internal development of:

- Hardware Firmware Software
- Mechanical parts

#### Sectors of activity

AiM designs laptimers, dashes and loggers for all kinds of racing vehicles: from kart to car bikes, UTV, Jr. dragsters and even snowmobiles and F1 boats...

# We Are **Research, Technology Experience**, Passion.

#### A Worldwide Distribution Network

More than 50 official distribution organizations all over the world attend our customers with aftermarket support.

#### A Technical Service on the Track

Our technicians give constant support on the track in the US, South America, Europe, Australia, Japan.

# Technical Support and Seminaries

- Completely free of charge telephone support
- Lifetime warranty on all devices
- Tenth of seminars per year both in Europe and in the US
- Webinars published on all the most important arguments related to datalogging

# Many Good Reasons For Choosing an AiM Dash Logger.





The most precise way to get lap times, and much more

The new GPS08 Module, included in all kits. receives data from two satellites constellations: GPS and GLONASS, updated ten times per second.

This guarantees great rapidity in locking the signal after switch-on and an extraordinary precision, which permits to sample lap times with a max. 2/100 second tolerance.

So even the predictive lap time will be much more reliable: in any moment of your race, you will know your time gap vs. your best lap with absolute precision.

Additionally, GPS08 samples position, speed and lateral/in-line acceleration at any point of the track: all the data needed for a precise evaluation of vehicle and driver behavior. Each AiM system can rely on a database of almost three thousands tracks all over the world, constantly reviewed and enriched by our technicians, always automaticlally up do date"..

#### A great variety of data sources

Analog inputs: 0-5V, 0-12V, Thermocouples recorded up to 1000 Hz each **Digital inputs:** Hall effect and VRS speed sensors

base, continuously updated and available on all systems, to receive CAN, K-line, RS232 data Second CAN: to allow external units

connection **Expansion modules:** all systems perfor-

log/digital sensors you may need, lambda probes, SmartyCam HD on-board camera GPS inputs: speed, acceleration, track position with outstanding precision Internal channels: 3D accelerometer and 3D gyro, sampling data up to 1000Hz. All data are recorded with millisecond precision, so as to guarantee perfect synchro of samples, which is necessary for a correct data analysis.



-		1 - 1 1			
5	UAD:	• <b>P</b> O	008		12110
à	and in	Das	as in Jacobase	an Armites and Statements	
•		APPREN 40	Pre .		
3	211-22-2	1			-
	10010	44.1	And I	And And And And And And	
3	100	-	-		0.0
		1.1.1	-		
a'		Co. or other	-	The second se	C C
	100.0	CTURA DO	ALC: UNK		
		841	1000 test 100	DIE Bellee IN 8 4 1 Introduction and 80	
8.	100	and and	(1) in party	- have been to	0.0
		Staty+	1243-00		
				New Stripters	
				Fundamentaria a second	
				ALCONOM NO. OF A CONTRACT OF A	
				The Property Links of	
				Special and a second se	
				Linete @ Le (1 Official general and	
				and 1 (and a state of the state	
				mill state States and	

#### A software-integrated ECU Driver Builder

- ECU connection: a 1,000+ protocols data-
- mance can be expanded adding all the ana-

For those who wish to define their own ECU driver, RS3 provides a Driver Builder, a powerful tool to perform that task.

Among other functions, you will also find:

- Possibility to define simple or multiplexed frames
- Totally flexible fields format, from 1 to 64 bit, Little or Big Endian
- Possibility to define ASCII codes associated to individual fields
- Possibility to convert the received values, defining Gain and Offset
- Password protection to share protocols with other developers
- Software key definition to hide the desired fields to end-users, while maintaining them available for authorised technicians analvsis.



ni ECultrean c Can J	ANZ Bream State Cha	even Pauneten	-	Lights and	Aartee	Dep	e braty	Carl Drei		an tre		
Auto Protocial (MIN)								1	-	-		-
CAN DI Pase												144
0v100	ECU,FR	, seen ***	9	ECU,PL S	PEED .	4	ecu, na	(seeco	*	804	R. 19103	•
2 8x200	CH* Acceler	enatarit.	100	Acceleron	where'	10	Acceler	unater?		1ª 8	U OPU	
ex300	ECUMAL LANP	ECU_OL_BW		Gyro		4		ngit .	-		Oyrs2	-
	0**	Le	Time			- 04	Liph	unter'		CH* CF	5 Speed	
Add here Pauload	i								1	Equi	~	e



# Huge memory for data recording

A 4GB internal memory means recording data for hundreds of racing hours.

Should it be not enough, an external SD card module is available.

## CAN data output

It is also possible to define a CAN messages to be transmitted at the desired frequencies via one of the two available CAN ports.

The message can include any of the available channels, coming from direct connections as well as from expansions, ECU, GPS or internal math channels.

WiFi, The easy and fast data download

The ever increasing amount of data are recorded within the logger in ZIP format.

This way the file size can be greatly reduced, so as to allow a much faster data download.

The WiFi module included in all systems (EVO4S MXS Strada, MXsl excluded) makes interaction between the AiM logger and your PC quite easy, up to 50 meters away: being able to download data leaving the PC in the van, instead of moving it close to the car, can be a very convenient and time-saving solution.



# Race Studio 3 the powerful AiM APP software for analysis

Race Studio 3 is the heart of all AiM systems. With RS3 you can manage all activities related to:

**Configuration:** you can create, modify, delete, import and export configurations with all channels, ECU drivers, Math channels, Display Pages, Digital outputs, Alarms, Shift Lights and all the expansions you need. You will also be able to manage the map of all your racing tracks and compare two laps watching the video recorded by SmartyCam HD cameras. **Analysis:** you can also analyse all data on your PC: graphs, histograms and tables will help you study your performance, providing an objective support to avoid mistakes and improve performances.

And - last but not least - Race Studio 3 comes for free with all systems and all its updates are freely downloadable from AiM website or, if you wish, from the dedicated 'Web updates' option available in RS3 Start Page. AiM App running on iOS platforms and can communicate with all loggers with WiFi connectivity. Once the WiFi antenna of the user's telephone is connected on the same network where the logger lies, the users will be able to perform the following operations: - Live Measures: real time displaying of the values sampled by the sensors configured on the logger:

Firmware Upgrade: upgrading the firmware on the logger by using the phone (firmware being downloaded from AiM web site);
Tracks Creations: creation of new tracks by mean of the touch screen of the telephone;
Tracks Update: ensuring the last version of tracks from AiM website is on the device;
WiFi settings: modification of the logger WiFi parameters;

Device Blinking: device identification in order to find out exactly the device of interest;
Data Analysis: simple and essential data analysis for the downloaded tests.

#### **Digital output**

Different type of digital output signals are available.

These go from low side switches at 1Amp to turn on external LEDs, fans or pumps to high power outputs ranging from 5Amp to 10Amp each. These can be used to drive headlights, high beams and large loads more in general, replacing relays and fuse box functions.

Each ouput is monitored so to detect faults or warning conditions, delivering a diagnostic feedback to the driver or the team.

The activation of these outputs is user configurable, every input signal can be combined to define the activation/deactivation strategy.



#### A constant, professional after market assistance

the electronic components are available on be analysed and solved. the marketplace.

down for reasons not linked to bad usage by configurations, suggest solutions or just the user - it will be fixed for free. Even if replacing a broken sensor. bought five-six years before.

Any doubt, call or email us: all around the world you will find an AiM technician ready to www.aim-sportline.com - Contact Section. assist, for all the time needed and with no additional cost.

In case of bugs (which sometimes occurs: racing conditions are so terribly different that something can be missed), you will be put in touch with the engineers who developed the system, who will listen to you to determine

All our systems are guaranteed for years, until what did not work. Shortly, the problem will Even on track our technicians are with you to

Which means that - whenever a system is help using correctly our systems, changing

Find your local dealer browsing the huge list of AiM partners all over the world





#### **TFT DASH LOGGERS**

5" MXS 1.2 6" MXP 7" MXG 1.2

The color TFT dash Loggers for motorsport in three different display sizes

 5"/6"/7" High Contrast TFT Display
 Fully user configurable Multi page Display

RGB alarm LEDs and icons

10 RGB LEDs shift lights array

WiFi connectivity, to PC and iPhone App

3 CAN ports

Connection with industry leading 1,000+ ECUs, K-Line, RS232 protocols

Three - axis accelerometer + gyroscope

8 analog (thermocouple, 0-5V, 0-12V) inputs at a max of 1000 Hz each

4 digital speed inputs

Coil RPM input

Lap signal input

2 One Amp digital outputs

Analog Camera Input

Realtime fully configurable math channels

GPS 08 GPS + Glonass receiver

Automatic track recognition at power on



# The same core, but three display sizes to have the best solution for every application

Fully compatible Dash Loggers, with the same core, same connectors, same features, but available in different sizes: 5", 6" or 7", all of them with High Contrast TFT display, whose brightness is managed by an ambient light sensor, in order to keep the light at the best level.



5″ MXS 1.2







7″ MXG 1.2







The TFT Dash Loggers offer the possibility to freely configure up to 8 different pages. You may choose among a wide range of styles, and every field may show the channel you wish.

#### Math channels

The dash loggers can be configured to display processed values (i.e. brake bias, calculated gear) in real time.

#### Fully configurable Alarm/Event Icons

You may define icons for giving information about any event or alarm. A wide database of the most popular ones is available in the configuration software.

#### WiFi Connectivity

Configure, calibrate and download your data wirelessly over a secure 802.11 WiFi connection.

#### Camera Input, also for Mirror Camera

An analog camera input is available, to swap your display into a mirror camera, through pushbutton command or event management.

#### **CAN output**

With the CAN Output you can send messages directly to an existing CAN network in order to improve the range of vehicle control possibilities.

#### Analog/digital inputs

MXG/MXP/MXS analog inputs are recorded up to 1000 times per second each. You can connect and monitor all kinds of sensors, like:

- Ratiometric potentiometers
- Pressure sensors
- Thermo-resistances
- K-type thermocouples

... and many others, all your custom sensors included. They also feature digital inputs:

## ECU connection

MXG/MXP/MXS acquire data from the ECU of your vehicle.

The list of available ECU drivers, constantly updated and upgraded, includes 1,000+ different ECUs, either Stock and racing. They are sorted by manufacturer/vehicle model: for each ECU you find the proprietary communication protocols, including the standard OBDII ones. From a hardware point of view, AiM systems manage the following data lines: CAN, RS232, K-Line.

#### Speed signals

From the ECU, from the GPS and from the wheel sensors.

#### RPM

From the ECU stream or from a digital input connected to a square wave signal (8 to 50 V) or to a low voltage (from 150 to 400 V) of the coil.

#### Lap signal

Lap and split times are sampled by the GPS or via optical receiver/transmitter.



#### **Second CAN line**

The CAN2 line manages data coming from your additional modules (i.e. ABS, traction control, infrared temperature sensors and more...).

This feature meets the requirements of a growing number of racers, as the use of additional modules is becoming quite common in a number of series.



#### High contrast TFT display and an integrated Shift Light Array

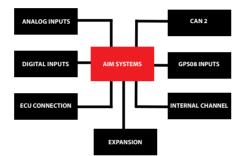
# Internal accelerometer and A Wide range of data gyroscope sources

A high contrast TFT display identifies MXG/MXP/MXS at first glance.

The choice among 5", 6" or 7" fits almost every kind of installation. An ambient light sensor keeps the backlight at optimum brightness levels. A ten LEDs shift light array is found in the MXG/MXP/MXS: a host of advanced multicolored RGB shift light patterns that can be customized to your liking, and for each unique gear when required.

The internal three-axial accelerometer and the gyroscope provide MXG/MXP/MXS a very powerful array of information, enabling you to quantify the dynamic characteristics of your vehicle.

Measuring acceleration forces and gyro rates can assist in determining how to improve your vehicle performances.



MXG/MXP/MXS have been designed to acquire and display data coming from your ECU, the internal accelerometer and gyro, as well as from the GPS08 Module included in the kit, analog/digital inputs and predefined math channels.

Performance and data acquired can also be incremented adding up to eight expansion modules.

#### **Flexible Alarms**

In addition to displayed icons, MXG and MXS feature 8/6 configurable RGB alarm LEDs: you choose the conditions, you choose the colors.

Select a solid alarm - or flashing one - and the flashing frequency, choose to have an accompanying text message, and set the alarm priorities.

#### SmartyCam HD/GP HD



#### Two digital outputs

More Expansions

acquired.

Each of them can give an output of 1 A at 12 volts: they can be configured in order to be turned on/off depending on the strategy that has been set.

These are only some of the items that can be

incrementing the performance and the data

added to our MXG/MXP/MXS range for



#### Memory Module







## **Technical Specifications**

	MXS: 5"TFT - MXP: 6"TFT - MXG: 7"TFT
	800x480 pixels
	700cd/m2 - 1,100 Lumen
	Yes
	MXS: 6 RGB freely configurable
	MXG: 8 RGB freely configurable
	Freely configurable
	10 integrated freely configurable RGB LEDs
	3
	CAN, RS232 or K-line
	1,000+ industry leading ECUs
า	GPS, Channel Expansion, Lambda Controller, SmartyCam HD
	8 fully configurable, max 1,000 Hz each
	4 Speed inputs, lap signal, coil RPM input
	2 (1 A max each)
	Yes
	Internal Three-axial ± 5g+Gyro
	4 GB
	Anodized Aluminum
	Metallic
	2 Motorsport connectors
	MXS: 169.4x97x23 mm - 530 g
	MXP: 189,6x106,4x24,9mm - 640 g
	MXG: 237x127.6x26 mm - 950 g
	IP65

#### **TFT DASHES**

#### 5" MXS 1.2 STRADA 6" MXP STRADA

The compacts TFT Dashes for road use

- 5"/6" High Contrast TFT Display Fully user configurable Multi page Display RGB alarm LEDs and icons 10 RGB LEDs shift light array 2 CAN ports Connection with industry leading 1,000+ ECUs, K-Line, RS232 protocols 8 analog (thermocouple 0-5V 0-12V) inputs 1 digital speed input Coil RPM input Lap signal input 1 One A digital output
- Analog Camera Input
- Realtime fully configurable math channels
- GPS 08 GPS + Glonass receiver



# installation.

The data sampling capability can also be incremented adding up to eight expansion modules.



#### Two display sizes and alternative layouts for the best road

MXS Strada and MXP Strada feature two color display with great visual impact, configurable to show lap times and all the info coming from the Engine Control Unit, analog/digital inputs, pre-defined math channels and - optionally - the GPS Module.

**5" MXS 1.2 STRADA** 



6" MXP STRADA







#### Additional functions

These two dashes also provide:

a CAN Output, to send messages directly to an existing CAN network in order to improve the range of vehicle control possibilities.

a 1 A digital output to automatically run external systems, i.e. to switch on/off additional lights, to activate/de-activate a cooling fan or circulation pumps, etc. when a certain event happens.

a CAN2 line, managing data coming from your additional modules (i.e. ABS, traction control, infrared temperature sensors and more...).

#### **High contrast TFT display**

They feature a high contrast TFT display: its visual quality is always optimal as its ambient light sensor keeps the backlight at the best brightness levels.

The MXS Strada is also available in the "Street Icons" version (fuel, oil, water temp., etc.).

Automotive alarm icons can also be displayed on the screen, for street applications.

#### Watch your data in customized pages

MXS Strada and MXP Strada show, together with RPM scale, all the data you need, like speed, water temperature and oil pressure, laptimes and much more...

You can choose the custom pages you wish defining which data to be shown, their end of scale and measure units.

Browsing pages is quite easy using the pushbuttons.

#### **Technical Specifications MXS 1.2 STRADA**

- Display	5" TFT	6" TFT
- Resolution	800x480 pixels	800x480 pixels
- Contrast	600:1	600:1
- Brightness	700cd/m2 - 1,100 Lumen	700cd/m2 - 1,100 Lumen
- Ambient Light sensor	Yes	Yes
- Alarm LEDs	6 RGB freely configurable	-
- Shift Lights	10 freely configurable RGB LEDs	10 freely configurable RGB LEDs
- CAN connections	2	2
- ECU connections	CAN, RS232 or K- line	CAN, RS232 or K- line
- ECU compatibility	+ 1,000 industry leading ECUs	+ 1,000 industry leading ECUs
- Expansion CAN connection	GPS, Channel Expansion, Thermocouples	GPS, Channel Expansion, Thermocouples
	expansions, Lambda Controller, SmartyCam HD	expansions, Lambda Controller, SmartyCam HD
- Analog inputs	8 fully configurable, max 1,000 Hz each	8 fully configurable, max 1,000 Hz each
- Digital inputs	1 speed input, lap signal, coil RPM input	1 speed input, lap signal, coil RPM input
- Digital outputs	1 (1 A max)	1 (1 A max)
- Second CAN	Yes	Yes
- Body	Anodized Aluminum	Anodized Aluminum
- Pushbuttons	Metallic	Metallic
- Connectors	2 AMP connectors	2 AMP connectors
- Dimensions	169,4x97x23mm	189,6x106,4x24,9mm
- Weight	480g	640g
- Power consumption	400 mA	400 mA
- Waterproof	IP65	IP65

#### **MXP STRADA**

#### **TFT DASH CONTROLLERS**

#### MXsl

The power and compact module Dash completely configurable

5"TFT Display 800x480 pixels Resolution 600:1 Contrast 700cd/m2 - 1,100 Lumen Brightness Ambient light sensor 6 configurable RGB Alarm LEDs
 10 configurable RGB LEDs Shift Lights 2 AMP connectors CAN, RS232 or K-Line Connection to 1,000+ industry leading ECUs 3 CAN connections 8 fully configurable analog, digital, pull up on/off - Max 1,000 Hz each External modules connection: GPS

- Channel Expansions, Thermocouple Expansions, Lambda Controllers, SmartyCam
- 2 Low Side Digital Output (1A max) - 8 High Side Digital Outputs (5A max) - 2 High Side Digital Outputs (10A max)



#### The Power module Dash

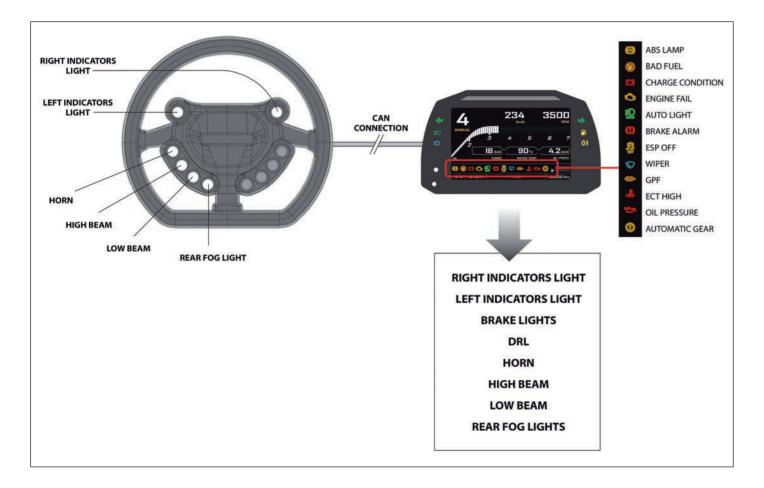
MXsl is a completely configurable 5" dash controller that, beyond the typical features of a dash, like ECU connection, analog / digital Inputs, GPS management etc., offers 10 useful High-Power Outputs that can be used for directly powering motors, lights, fans, pumps, electronic devices, without any necessity of conventional relays and fuses. The harness becomes extremely simplified and the flexibility is the status of art.



It detects shortcuts, overcurrents and open circuits, recording the faults for a complete diagnosis and giving, if required, the proper information on the screen.

Each output can be configured to be activated by a combination of math channels, analog/digital inputs, pushbuttons or ECU fields, programming even the maximum absorbed current.











Display
Resolution
Contrast
Brightness
Ambient light sensor
Alarm LEDs
Shift Lights
CAN connections
ECU Connections
ECU compatibility
Expansion CAN connections
Inputs

- Speed Input - RPM Input - Digital outputs Low Side - Digital outputs High Side

Connectors
Dimensions
Weight
Power consumption
Waterproof

## **Technical Specifications**

	5"TFT
	800x480 pixels
	600:1
	700cd/m2 - 1,100 Lumen
	Yes
	6 RGB freely configurable
	10 integrated freely configurable RGB LEDs
	3
	CAN, RS232 or K-Line
	+ 1,000 industry leading ECUs
n	GPS, Channel Expansions, Thermocouple Expansions,
	Lambda Controllers, SmartyCam
	8 fully configurable: analog, digital, pull up on/off - Max 1,000 Hz
	each
	1
	1
	2 - (1 A Max)
	- 10 protected (overcurrent, short circuit to gnd and to battery,
	overtemperature, open load detection, current fuse programmable)
	- Eight 5 A outputs, two 10 A outputs
	- Current sense
	- Output PWM capable (100 Hz to 400 Hz)
	- 2 AMP connectors
	169.4x97x23 mm
	480 g
	400 mA without power output lines active
	IP65

#### LCD DASH LOGGERS

#### MXL2 MXm

- High contrast LCD with graphical portion
- WiFi connectivity
- Connections with industry leading 1.000+ ECUs
- 3-axis accelerometer + gyroscope
- Coil RPM input
- 2 digital outputs
- Realtime fully configurable math channels

#### MXL 2

- Dual color backlight
- 6 configurable RGB alarm LEDs
- 10 RGB LED shift light array
- 3 CAN connections
- 8 analog inputs at a max 1000 Hz each
- 4 digital speed inputs
- Lap signal input

#### MXm

- 7 color backlight
- 2 configurable RGB alarm LEDs
- 5 RGB LED shift light array
- 2 CAN connections
- 4 analog inputs at a max 1000 Hz each
- 2 digital speed inputs



#### All the racing data you may ever need

MXm/MXL2 are the powerful AiM dashloggers providing all the info needed by racers: they sample and show key info like speed, laptimes, RPM, all temperature/pressure data you need and much more. These have been designed with the aim to make configuration and usage smooth and easy either for amateurs and for people with sophisticated technical background.



MXL2

#### A wide range of data sources

These dash loggers sample data come from your ECU, the internal accelerometer and gyro, as well as from the GPS08 module, analog/digital inputs and predefined math channels.

For the most demanding, the system can be connected to the lambda controller and to the SmartyCam.



MXm

#### **Integrated Shift Light Array**

An integrated shift light is a hallmark of the MXL, but an even better 10 LED shift light array is found in the MXL2. 5 LED are those dedicated to shift light for the MXm

Choose from a host of advanced multicolored RGB shift light patterns that can be customized to your liking, and for each unique gear when required.

#### Flexible Alarms

Six configurable RGB alarm LEDs for MXL2 or two for MXm.

You choose the conditions, you choose the colors.

Select a solid alarm - or flashing one - and the flashing frequency, choose to have an accompanying text message, and set the alarm priorities.

#### Data recall

At the end of each session, you can recall the summary of your best laps, with max/min RPM, speed and temperatures.

#### Sharp Liquid Crystal

High contrast LCD displays are featured by these two loggers, with an outstanding black to white ratio, the graphical LCD offers great flexibility in information display and alerts. An ambient light sensor keeps the backlight at optimum brightness levels.

The MXL2 offers a dual colored backlight of high contrast white and red which can also be changed conditionally.

MXm features a wide 268x128 pixel graphical display.

The screen can be backlighted in one of the seven available colors.

#### Choose your own data layout

You can organize this huge quantity of data defining your custom pages, choosing among a wide library of page styles, defining which data to be shown, their end of scale and measure unit.

6



#### **Analog/digital inputs**

MXL2/MXm feature digital Speed/RPM and analog inputs, recorded up to 1000 times per second each. You can connect and monitor temperature, pressure, suspension sensors, together with your custom sensors.

#### MXI 2 features:

4 Speed signals Coil RPM input Lap signal 8 analog inputs

MXm features:

2 Speed signals Coil RPM input 4 analog inputs

## WiFi Connectivity

Makes it even more convenient to configure, calibrate, and download your data wirelessly, using a secure 802.11 WiFi connection: no need to move your PC close to the car anymore, you can do it from your van up to 50 meters away.

#### **Expansions**

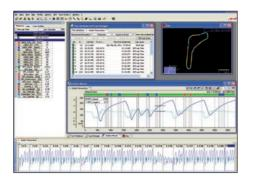
A number of expansions can be added to MXL2 for incrementing the performance and the data acquired:

Channel Expansions, thermocouple Expansions, Lambda Controllers and the on-board camera SmartyCam HD are only some of the available modules. MXm can be connected to SmartyCam HD and Lambda Controller.





the last		Real side Chart	a transmitter and	of and starter Daylor Bits	-		Contract Contract	
		-	Farmer	Derive .	1		Descrett	
100		100	are .	No local	-		nations, here it.	
100		Specifi	feature had	Asses (sease	braff-0-1	39.48	where 1988, patron 1.	
100	0	fared	waters lipst	Intern Inner	-	10.00	wheet 1000, parket 11	_
1000		Spredi	instrum faul	Space Salary	and 0.0	10.00	wheel 1988, patrice 1.	
1000		Speeds	Tradeurs Bart	Speed Second	anat-111	32.48	wheel 1988, palete 1.	
100		Channell II	the second se	damania da di w	-	3010		
1940		Channelli	Video .	deneric distric		2010		
100		Channell I	inter.	deset bit t	-	31.48		
1000	0	(besterilit	indep:	denes bit v	-			
100	0	(house)	- market	10040-0417	-	10.00		
-		(house the		See Street	-	10.48		
100	0	(heated)	- million	Served 5-5 V		10.00		
1000	0	Channel Bill	(million	Names of F		22.08		
100		Anteleventer	Content	AND DRIVE TO ADDRESS.	14949			
1000	9	Academateri	Laboration and	And internet in colors where	****	3110		
100		Acatemeted	Testa lines	And other to show the	4830	31.00		
100		Appent.	Post Pole	And second from	manter	10.00		
121	2	figer (	Paintale	All closed field	mp147			
100		layerd.	Ter Fall	All idential lips:	augu. 61	27.46		
100	8	off Speed	instance first	AND DECK	-			
1000		Triange	Description Total	100.000	10001	110		



#### **ECU connection**

MXL2/MXm acquire data from the ECU of your vehicle: the list of available ECU drivers (CAN,RS232 or K-line), is constantly updated, this Includes 1,000+ different ECUs, either Stock and Racing.

#### Internal accelerometer and gyro

The internal three-axial accelerometer and the gyroscope provide all the information needed to quantify the dynamic characteristics of your vehicle.

## Race Studio 3, the almighty software

With Race Studio 3 you can create, modify,

all channels, ECU drivers, Math channels, display pages, digital outputs, alarms, Shift

Lights and all the expansions you need.

your racing tracks and compare two laps

delete, import and export configurations with

You will also be able to manage the map of all

watching the video recorded by SmartyCam

activities related to:

Configuration

cameras.

Race Studio 3 is the true 'engine' of your **Analysis** MXL2/MXm, as it will manage all your

With Race Studio 3 you can also analyze all data recorded by MXL2/MXm and downloaded to your PC: graphs, histograms and tables will help you study your performance, providing an objective support to avoid mistakes and improve performances.

#### Math channels

MXL2/MXm can be configured to display those values (i.e. brake bias, calculated gear) in real time.

# Technical Specifications MXL2

LCD display + graphical portion	268 x 128 pixels
White or red	7 configurable RGB colors
Yes	Yes
10 configurable RGB LEDs	5 configurable RGB LEDs
6 configurable RGB LEDs	2 configurable RGB LEDs
3	2
CAN, RS232 or K-Line to 1,000+ industry leading ECUs	CAN, RS232 or K-Line to 1,000+ industry leading ECUs
GPS08 Module included in the kit	Integrated
GPS Module, Channel Expansion, Thermocouple	Lambda Controller, SmartyCam HD
Expansion, Lambda Controller, SmartyCam HD	
8 fully configurable, max 1,000 Hz each	4 fully configurable, max 1,000 Hz each
4 Speed inputs, lap signal, coil RPM input	2 Speed inputs, coil RPM input
2 low-side max 1 A	2 high-side max 10 A
Internal 3 axis ±5g accelerometer + 3 axis gyro	Internal 3 axis ±5g accelerometer + 3 axis gyro + 3 axis magnetometer
Yes	Yes
4 GB	4 GB
Anodized Aluminum	Glass fiber reinforced Nylon
Metallic	Metallic
2 Motorsport connectors	37 pins Motorsport connector + 4 pins power connector
187,8x103x21mm	137x88,4x31,91mm
530g	330g
IP65	IP65
	Yes 10 configurable RGB LEDs 6 configurable RGB LEDs 3 CAN, RS232 or K-Line to 1,000+ industry leading ECUs GPS08 Module included in the kit GPS Module, Channel Expansion, Thermocouple Expansion, Lambda Controller, SmartyCam HD 8 fully configurable, max 1,000 Hz each 4 Speed inputs, lap signal, coil RPM input 2 low-side max 1 A Internal 3 axis ±5g accelerometer + 3 axis gyro Yes 4 GB Anodized Aluminum Metallic 2 Motorsport connectors 187,8x103x21mm 530g

#### MXm

#### LOGGERS

#### EVO4S EVO5

- Connection with industry leading 1,000+ ECUs
- Lap signal
- Coil RPM input
- Internal 3 axis ±5g accelerometer + 3 axis gyro
- CAN output
- GPS included in the kit
- External modules connection (Channel Expansion, TC Hub, Lambda controller, SmartyCam HD)
- 4GB internal memory

#### EVO4S

- 5 fully configurable analog inputs, max freq. 1,000 Hz each 2 Speed inputs
- 1 Digital Output (1 A max)

#### EVO5

8 fully configurable analog inputs, max freq. 1,000 Hz each 4 Speed inputs 2 Digital Outputs (1 A max) SD card slot Second CAN WiFi Connection



#### EVO4S The powerful and flexible data logger

EVO4S is the evolution of the traditional datalogger that, all over the years, has become a standard de facto acquisition system in a huge amount of championships. With its compact aluminum body, can be easily placed in any vehicle. Its configuration with the new Race Studio 3 software is simple and immediate.



#### EVO5 The professional data logger

EVO5 is one step beyond. The SD card slot is the fastest way to grab data out of a vehicle when this is pitting.

WiFi offers an alternative access to the unit. Two Motorsport connectors, 8 analog inputs, 4 wheel speeds and a second CAN bus complete this professional package.



#### A wide range of sources

#### ECU connection

EVO4S and EVO5 sample all the information you need:

data coming from your vehicle ECU via CAN, RS232 or K-line, from the internal accelerometers and gyro, from the GPS08 Module included in the kit and from analog/digital inputs, external expansions as well as predefined math channels.

Sensors can be connected to the configurable analog channels, to the RPM input and to the wheel speed inputs.

EVO4S/EVO5 acquire data from the ECU of your vehicle.

The list of available ECU drivers, constantly updated and upgraded, includes 1,000+ different ECUs, either Stock and Racing. They are sorted by manufacturer/vehicle model:

for each ECU you find the proprietary communication protocols, including the standard OBDII ones.

From a hardware point of view, AiM systems manage the following data lines: CAN, RS232, K-Line.

# Speed Beacon ECU Exp GPS USB Power Image: Chi and Chi



**EVO4S Sensors connection** 

Many sensors can be connected to EVO4S via:

■ 5 analog channels with configurable 12 bit 0-5 Volt, 0-500 mV, 0-50 mV inputs or thermocouple input, used to sample data coming from temperature, pressure, suspension and other kinds of sensors.

2 speed inputs

■ 1 RPM input, which manages square wave signals transmitted by the ECU, or pulse signals picked from the coil command (low voltage).

# View your parameters and alarms

Two different solutions allow to display vehicle parameters logged by EVO4S/EVO5. Shift lights and alarm LEDs complete the information supplied to the driver.

#### Formula Steering Wheel 3

Dedicated to Formula and Sports cars. **GS-Dash** The compact solution for tight cockpits.

#### **CAN output**

With the CAN Output you can send messages directly to an existing CAN network in order to improve the range of vehicle control possibilities.

#### **Digital output**

1 A at 12 Volts are output by EVO4S/EVO5: they can be configured in order to be turned On/Off depending on the strategy that has been set.

They permit to automatically run external systems, i.e. to switch on/off additional lights, to activate/de-activate a cooling fan or circulation pumps, etc. when a certain event happens. One output is available on EVO4S, two on EVO5.

## Internal three-axial accelerometer and gyro

A built inertial platform: an integrated three-axial accelerometer and gyro sensor let you have the most powerful system to understand oversteering, understeering, banking, etc.

#### **Expand your EVO4S/EVO5**

Add expansion modules via our built in CANbus eg. Channel Expansions, Lambda controllers, displays (GS-Dash, FSW3).

These are only some of the items that can be added to our EVO4S/EVO5 range for incrementing the performance and the data acquired.

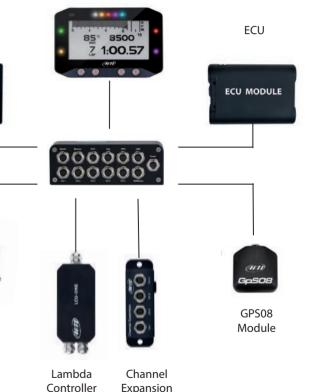


SmartvCam

HD/GP HD

Memory Module

#### GS - Dash display



#### **Technical Specifications** EVO4S

#### **EVO5 Sensors connection**

#### Many sensors can be connected to EVO5:

8 analog channels with configurable 12 bit 0-5 Volt, 0-500 mV, 0-50 mV inputs or thermocouple input, used to sample data coming from temperature, pressure, suspension and other kinds of sensors.

4 speed inputs.

1 RPM input, which manages square wave signals transmitted by the ECU, or pulse signals picked from the coil command (low voltage).

#### EVO5 Second CAN line

The CAN2 line manages data coming from your additional modules (i.e. ABS, traction control, infrared temperature sensors and more...).

This feature meets the requirements of a growing number of racers, as the use of additional modules is becoming quite common in a number of series.

#### EVO5 Store all your data in a SD card

The internal SD card permits to record all possible data you may ever need. The card is protected by a waterproof door equipped with a sensor closing all files when you open it, to prevent any data loss possibility. Of course a USB connection is available too.

## **EVO5 WiFi connectivity**

Configure, calibrate and download your data wirelessly over a secure 802.11 WiFi connection.

- ECU connection	CAN, RS232 or K-Line to 1,000+ industry leading	CAN, RS232 or K-Line to 1,000+ industry leading
	ECUs	ECUs
- External modules	GPS Module, Channel Expansion, TC Hub, Display,	GPS Module, Channel Expansion, TC Hub, Display,
	Lambda controller, SmartyCam HD	Lambda controller, SmartyCam HD
- Analog inputs	5 fully configurable, max 1,000 Hz each	8 fully configurable, max 1,000 Hz each
- Digital inputs	2 speed inputs, lap signal, RPM input	4 speed inputs, lap signal, RPM input
- Inertial platform	Internal 3 axis ±5g accelerometer + 3 axis gyro	Internal 3 axis ±5g accelerometer + 3 axis gyro
- Digital outputs	1 (1A max)	2 (1A max)
- Second CAN	-	Yes
- WiFi connection	-	Yes
- Internal memory	4 GB	4 GB
- Removable SD card	-	Up to 128 GB
- Connectors	13 Binder connectors	2 Motorsport connectors 37-22 pin
- Body	Anodized aluminum	Anodized aluminum
- LEDs	1 system status	1 system status
- Dimensions	130x35x46,6mm	114,4x47,2x58,86mm
- Weight	330g	300g
- Waterproof	IP65	IP65





#### EVO5





#### SOLO 2/ SOLO 2 DL

The GPS lap timers for motorsports

Graphical display Automatic Lap time calculation based upon GPS technology Wide internal Track Database

- with more than 3.000 tracks
- Automatic track recognition at power on
- Freely configurable display
- 10 configurable RGB LEDs
- Freely selectable race Mode: Speed, Performance, Point to Point, Autocross
- Internal 4 GB memory
- Rechargeable lithium battery
- Solo 2 DL: connectable to every ECU for getting and recording all ECU data



# SOLO 2

The new Solo 2 receives the data from two satellites constellations. GPS and Glonass: this is a huge step forward since it is unbelievably faster and more precise than the previous version.

The Power ON requires only a few seconds and the lap times are calculated with a max 2/100 of tolerance. Solo 2 can rely on a database of more than 3.000 tracks all over the world: as soon as it switches on, Solo 2 identifies its position, recognizes the starting line coordinates of the track and starts sampling lap times.

In case the track is not in the database, no problem: Solo 2 realizes it and enters into the autolearning mode, automatically understands the characteristics of the track and gives the lap time anyway.

#### The most precise and easy way to get lap times

Even the predictive lap time is much more reliable, and the configurable RGB LEDs will give you a clear and fast indication of the comparison with your best lap.

* 1 0 0			2 2 000
		and investigation in the second strengthere and	and the design of the design o
DA AD Trantes	° 🖂		Burran United Internation
Antona (20) Inna Colombora	<b>°</b> •	Burline United International Crowt How Burlines 21 Into Taxon Transf	5 See Contraction Registers
Y Autologillers	<b></b> ,	Berlan Dided International Distant Annum Santan man, Strang District 4.5 ani Taok Track France	0 0
	-	Contra Contra Circuit tom Cregournam 13 on Sain Trans Frank	In
	•	Restingtion Antonyo Art	(S)
	ņ	Contention Annual Annual	13 km face face
	0	Configuration Second Second	Lands Linglids
Renat Collectore Corrected Terrist	• •	Series Sales Paul Paul	
()		Segment segment	
	0	N	

#### **Race Mode Selection**

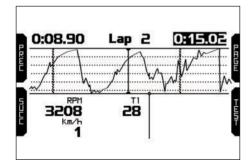
Solo 2 can manage different types of races:

- Speed races in a closed circuit
- Point to-point races
- Regularity
- Performance tests (0-100 km/h etc.)

In each of these configurations, Solo 2 gives the proper information during the test and powerful data review immediately after each session.

#### Data recall on screen

At the end of your test, you can quickly review all the key information on your display.





# WiFi communication with the PC

Wifi connection: easy, fast, without connectors nor cables: the best way to configure your Solo 2, to manage the Track database, to download the data to your PC.

#### **iPhone Connection**

Use your iPhone for a quick and comfortable data analysis, for managing the track database and even for an On-Line view of the most important parameters of your Engine (in case you have chosen the Solo 2 DL).



#### SOLO 2 DL Solo 2 plus EC

More than 1,000 protocols for 1,000+ ECU in the database, for easily connect your Solo 2 DL to your Engine Control Unit and get a lot of information with just one cable. In case your ECU protocol is not in the database, no problem: an ECU Driver Builder is always available in the Race Studio 3 configuration software, and you will be able to create your protocol by yourself.

#### **Coil RPM Input**

Solo 2 DL now features a digital input allowing to log RPM either from square wave signals (8-50 V each signals) or pulse signals (150-450 V ignition coil trigger – primary circuit).





SOLO 2

#### Solo 2 plus ECU connection SmartyCam connection

The perfect connection: get all the data from your ECU, merge them with the GPS information and transmit everything to the SmartyCam, that will show them in graphical overlay in the video.





## **Technical Specifications**

Graphical 128x64 pixels Up to 8 freely configurable 7 configurable RGB colors 10 configurable RGB LEDs Yes Internal 3 axis ±5g accelerometer + 3 axis gyro + 3 axis magnetometer Yes 10 Hz 12V 4 GB Rechargeable lithium Metallic 98.0x73.7x30.2 mm 240 g, battery included IP65

CAN, RS232 or K-Line to 1,000 + industry leading ECUs

#### **MOTORSPORT CAMERAS**

#### **SMARTYCAM HD 2.1**

The videocamera for motorsports

- H.264, 1,280x720 pixel @ 30 fps Video format
- Telecentric lens with six elements
- 67° or 84° Angle of view
- Internal, rechargeable lithium battery - 1.950 mAh
- Battery duration: 120 '- 150' of recording with data
- 9-15 Volt External Power
- Support for up to 128 GP SD Cards
- 3 axis ± 5g accelerometer
- -10°C/+60°C Usage temperatures
- Auto Power ON/OFF
- Auto Start/Stop recording



#### The Videocamera Designed for Motorsports

SmartyCam HD Rev.2.1 has been designed for motorsports with a single purpose: providing great videos that include all the technical information that will help you improve your performance. All this in the most robust and reliable system ever.

In its new version, the electronics/mechanics have been further improved, and SmartyCam HD is now even easier to manage.



(AIIII)

MARTYCAM HD



# Real Time Data Overlayed on Videos

SmartyCam HD Rev.2,1 overlays all the data you need from different sources.

From GPS: track map and vehicle position, as well as speed, lap and split times.

■ From AiM loggers connected to your ECU: RPM, throttle, engaged gear, acceleration, temperatures, pressures and - in presence of additional sensors - also their values.

All these info will be overlayed on videos in each single point of the track.



Time Date GPS position Track







#### No "Wave Effect " with Global Shutter **CMOS Sensor**

Engine rumble causes vibrations, which are not a good thing for video recording.

> Never again will you experience that seasick "wave effect" you get when watching videos recorded by a generic camera, when the car rolls at 7,000 RPM.

SmartyCam HD has been designed for that environment and for those vibrations.

"Wave effect" is just a memory.



## Automatic Start & Stop

You are on the starting grid, ready to sprint, your adrenaline reaching the climax: the last thing you can worry about is... switching on the camera.

You have other things to worry about. SmartyCam HD is aware of that. That is why it switches on/off automatically and starts/stops recording the same way.



#### RS3, your software for video configuration and analysis

SmartyCam HD uses Race Studio 3, the powerful software which allows to configure all details of your videos and to get plenty of fun and information out of them.

You can configure your overlays in a virtually infinite variety of modes: add your logo and the track map, and choose your graphic objects from a list of pre-determined sets with same layout or even single objects from different sets.

Your videos will be truly "yours" in all details, from the data to their graphic layouts.

#### Designed to withstand extreme on-track working conditions

Frail things have a bad time on track.

An on-board camera designed for motorsports must guarantee great resistance against the extreme working conditions typical of racing and against the most adverse weather, such as: strong and prolonged vibrations, storms, continuous rain, and extremely high and low temperatures.

That is why SmartyCam HD is made in machinery molded aluminum, just like many competition car parts.







# High quality with small size video files



Generic HD cameras are focused on the highest pixel number.

The result is that their video files are far too large, taking too much memory.

SmartyCam HD videos have the same quality as other HD cameras but their files are smaller because the H.264 compression system parameters have been optimized to a perfect balance between video quality and file size.

You can choose among three video file quality levels: one-hour recording takes 4GB (high quality), 2GB (normal) or 1,5GB (low).

Files are stored on SD cards: with current SD cards reaching 128 GB capacity, you can record more than 30 hours of high-quality videos without changing the card.

- Video format
  Display resolution
  Lens
  Field of view
  Internal battery
  Battery charge
  Internal battery duration
  External power
  - Supported SD card
  - Memory required
  - Accelerometer
    Usage temperature
    Auto Power On/Off
    Auto Power Off
    Auto Start/Stop Recording
    Body
    Dimensions
    Weight
    Waterproof

52

AIT

SMARTYCAM HD

8

8

8

## **Technical Specifications**

H.264 -1280 x 720 pixel @ 30fps 128x128 pixels Telecentric with 6 elements 67° - 84° Rechargeable Lithium battery 1.950 mAh 700 mAh 12V 120 - 150 min. of recording 9 -15 Volt Up to 128 GB 1.5 GB (1 hour low guality recording) 2 GB (1 hour medium quality recording) 4 GB (1 hour high guality recording) Three-axial  $\pm$  5g -10°C/+60°C Yes, if connected to an AiM logger Yes Yes Anodized Aluminum 87x63x49mm 280g battery included IP67



#### **MOTORSPORT CAMERAS**

#### SMARTYCAM GP HD 2.1

The Bullet-cam designed for motorsports

- H.264, 1280x720 pixel @ 30 fps Video format
  2.4" 240x320 Display
  Telecentric lens with six elements
  67° or 84° Angle of view
  Internal, rechargeable lithium battery - 1.040 mAh
  Battery duration: 60 '- 70' of recording with data
  9-15 Volt External Power
  Up to 128 GB memory
  3 axis ± 5g accelerometer
  -10°C/+60°C Usage temperatures
- Auto Power ON/OFF
- Auto Start/Stop recording



If you have a Formula car, or a bike, or in every situation in which SmartyCam is not so comfortable to install, here is the version with remoted bullet-cam, SmartyCam GP HD Rev. 2.1.

Same video quality, same connections to Master Loggers, same features but a completely different look. It is in black anodized aluminum, billet machined with a light, robust, and really small Bullet-Camera.

SmartyCam GP HD Rev. 2.1 is very flexible: you can add optional modules to fit it perfectly to your needs, like the ECU Bridge to connect it directly to the Engine Control Unit, the GPS, or the external microphone/jack.



Video format
Display resolution
Lens
Field of view
Internal battery
Battery charge
Internal battery duration
External power
Supported SD card
Memory capability

Accelerometer
Usage temperature
Auto Power On/Off
Auto Power Off
Auto Start/Stop Recording
Body

- Dimensions

Bullet cableWeightWaterproof

## **Technical Specifications**

H.264 -1280 x 720 pixel @ 30fps 2.4" 240x320 pixel Telecentric with 6 elements 67° - 84° Rechargeable Lithium battery 1.040 mAh 700 mAh 12V 60 - 70 min. of recording 9 -15 Volt Up to 128 GB 1.5 GB (1 hour low guality recording) 2 GB (1 hour medium quality recording) 4 GB (1 hour high guality recording) Three-axial ± 5g -10°C/+60°C Yes, if connected to an AiM logger Yes Yes Anodized Aluminum Main box 102.5x65,2x26,5mm Bullet camera diam 24mm x 73.5mm 0.5 - 1.0 - 1.5 - 2.0 mt Main unit 260g - Bullet camera 55g IP67

#### CHANNEL EXPANSION

**CAN** Device

4 freely configurable analog (or two digital and two analog) channels CAN connection to AiM loggers and dashloggers

#### **Enhancing your logger** performance

This compact CAN device provides virtually endless data acquisition system expansion options.

Channel Expansion hub adds up to four freely configurable analog (or two digital and two analog) channels without occupying or modifying any of the existing system channels.

By using advanced CAN technology, wiring is simplified from four cables into just a single connection, thereby reducing possible and unnecessary points of failure. It is also possible - via Data Hub - to connect to the Master as many Channel Expansion as needed.

Dimensions: 105x33x28,4mm Weight: 170 g Waterproof: IP65



CHANNEL EXPANSION

2 DIGITAL SENSORS

2 ANALOG

SENSORS

#### Keep all temperatures of your engine under control

With TC Hub four additional thermocouples can be connected via CAN to all AiM loggers. Using more TC Hubs you can easily keep under control all your temperature sensors data, monitoring each single cylinder exhaust gas temperature, together with water, oil and head temperatures.

TC Hub provides highly reliable, being its sampling frequency configurable up to 50Hz per channel.

Its aluminum chassis makes it resistant and Waterproof.

Dimensions: 105x33x28,4mm Weight: 170 g Waterproof: IP65









## **TC HUB**

## Thermocouples Multiplier

#### LCU-ONE

#### Lambda Controller

Sampling A/F ratio and punctual Lambda values from 0.65 to 1.6 Wide band Bosch LSU 4.9 probe included in the kit Available in three versions providing CAN, Analog and CAN+Analog outputs



#### High precision sampling Full control of your engine

LCU-ONE Lambda controllers allow you to perfectly tune the carburetion of your engine, significantly improving your car performances.

All LCU-ONE lambda controllers use a wide band Bosch LSU 4.9 probe for its capacity of saving the original calibration for all its life and for its duration: Bosch LSU 4.9 probe, in fact, has been designed to last for more than 100.000 km on a stock car.

LCU-ONE can detect punctual Lambda value from 0.65 to 1.6, offering you an extremely precise measurement, very useful for engine tunina.

Through the analysis of the remaining oxygen, LCU-ONE points out possible oxygen excess/lack in the carburetion, providing an essential information for gasoline, diesel or alternative fuel powered engines.





#### Three variants to cover all needs

LCU-ONE range is available in three different versions:

- LCU-ONE CAN: uses a CAN bus and is extremely easy to install.
- LCU-ONE Analog: uses a serial line for programming and an analog output proportional to lambda value. To be even more user-friendly, these two versions of LCU-ONE switch on/off together with the logger.

LCU-ONE CAN + Analog, equipped with both CAN bus and analog output.

#### **MEMORY MODULE**

Massive data storage for AiM loggers

Power consumption 50 mA Cable length 40 cm SD Card 4 GB it supports up to 128 GB Dimensions 55,5x78,3x18 mm Weight 103 g Waterproof: IP65



## Manages SD Card up to 128 GB



Memory Module is a small SD Card holder that can be connected via CAN bus to these AiM loggers:

MXL2, MXG, MXP, MXS, EVO4S, EVO5

... in order to record the data during your tests. Its management is really very simple: just connect the Module to your logger and the data will be saved simultaneously both in the logger and on the SD Card. No configuration is needed.

The SD card can be removed and replaced even during pit stops, while the car engine is still ON, making it extremely fast to get the data during endurance races or long tests, when the time at the paddock is really limited.



When the session is over, all you need to do is moving the SD card from the Module to your PC and download the data using Race Studio 3. The Module features a front LED showing its recording/fw updating status:



#### SHIFT LIGHT MODULE

 10 configurable RGB LEDs
 CAN connection to AiM loggers and dashloggers



# Position your shift lights where you wish

Ten completely configurable RGB LEDs to keep your engine under control.

You can easily set the LED color and the RPM threshold value that turns it ON, also in dependance upon the gear number. Shift Light Module is CAN compatible with the following AiM systems:



Shift Light Module is CAN compatible with the following AiM systems:

MXL2
MXG
MXP
MXS

EVO5

Dimensions: 116x27x17mm Weight: 70 g Waterproof: IP65

#### **GPS08/GPS08 ROOF**

An extremely powerful GPS

- 2 satellite systems, with an average of 20 satellites connection
- Less than 1 meter tolerance
- Very fast signal locking
- No risk of missing the signal
- Samples lap times, position, speed and lateral/in-line acceleration
- Ten times/second sampling



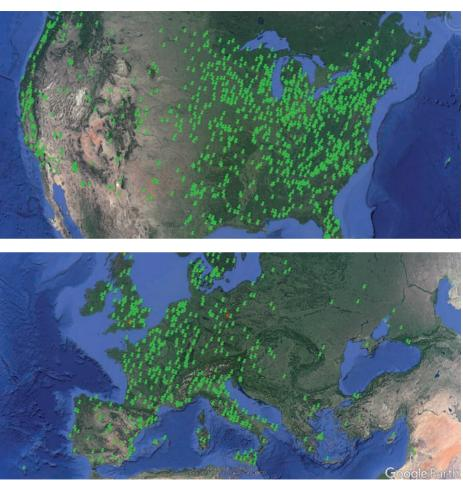
#### Top reliability and precision with two satellite systems

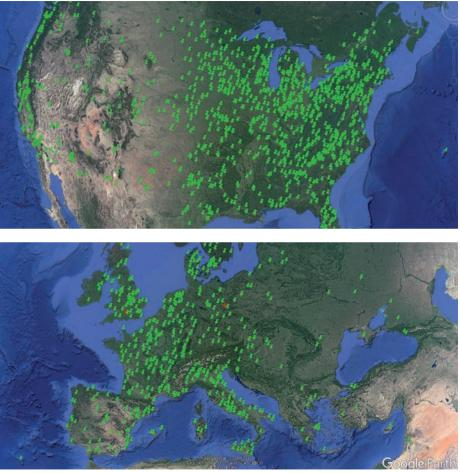
GPS08 is more precise than most of the existing GPS systems, as it has been designed to add to the GPS satellite's signal the Global Navigation Satellite (Glonass) system's signal. With an average of almost twenty satellites working in conjunction, GPS08 guarantees a precision and a reliability simply not comparable to the old generation GPS systems. The benefits are huge:

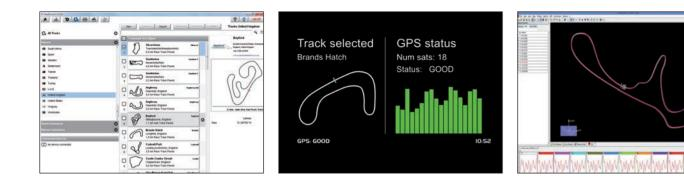
An average of less than one meter tolerance, which means absolute precision in determining vehicle position.

Satellite signal is locked very rapidly, few seconds after switch-on.

No risk of missing the signal anymore in case of 'noise' or interferences on one system, as the other system will guarantee the signal continuity.







#### With your track included in the AiM database, GPS08 does it all by itself

As soon as GPS08 switches-on, it identifies its position and - if your track is included in the list of tracks stored on Race Studio 3 database - will start sampling lap times.

In fact, Race Studio 3 stores the finish line coordinates (plus map, contact info and logo) of almost three thousands tracks, sorted by Nation, circuit and surface type: you will be able to create your own collections,

adding/removing tracks as you wish.

Create your own selection, download it to the AiM system and GPS08 will be ready to operate.

Should your home track be missing, you can easily add it to your own tracklist when downloading your session files to Race Studio 3, and send it to AiM for inclusion in the official database.

GPS08 samples ten times per second position, speed and lateral/in-line acceleration at any point of the track: all the data needed for a precise evaluation of vehicle and driver behavior, which is the necessary step to improve performance.

Thanks to GPS08, even the predictive lap time will be much more reliable: in any moment of your race, you will know your time gap vs. your best lap with absolute precision.

# Much more than just Lap times



#### **GPS08 ROOF**

GPS08 is also available in the "Roof" version, specifically designed for easy installation on covered cars.



#### DASHES

#### **GS-DASH**

The display for EVO4S and EVO5

Display resolution: 268x128 pixel
Backlight: 7 configurable RGB colors
Ambient light sensor
5 RGB LED configurable shift lights
4 configurable alarm LEDs
Fully configurable display pages
Aluminum Body
Metallic pushbuttons
Dimensions: 128 x 82 x 22 mm
Weight: 380 g
Waterproof IP67





GS-Dash has been designed to show data sampled by the new generation of AiM loggers, EVO4S and EVO5.

With this compact but with wide graphical display you can visualize all data coming from your vehicle's ECU, from the accelerometers and from the GPS, as well as from your custom sensors.

# 8500 <sup>10</sup> 1:00.57

# Easy and immediate readability

To maximise readability of data, you need plenty of room. That is why GS-Dash features a wide 268x128 pixel graphical display.



EVO4S

EVO5



INFO LINE	SpdI km/h O, J YawR deg/s	O.O.g LatA I
	INFO L	INE

	14/00/7			
	14/09/2		:45	
Lap	Best Lap	RPM	kmh	T2
7	01.04.06	6756 3309	193.0 64.7	<b>90</b>
9	01.05.07	6864 3386	193.6 64.6	88 85
12	01.06.22	6832 3132	194.2 65.5	86 83



Display resolution
Backlight
Ambient Light sensor
Shift Lights
Alarm LEDs
Display pages
Body
Pushbuttons
Dimensions
Weight
Waterproof

# Fully configurable shift lights and alarm LEDs

# All the data you wish, with your preferred layout

# Recall your session highlights

GS-Dash features five individually configurable RGB LED shift lights: you will choose color and value thresholds for their activation.

In addition, they can also be configured to show your best lap/split time or monitor RPM level. Alarm LEDs are configurable as well, in order to turn them on/off depending on the values you selected and their thresholds.

GS-Dash swaps among pages showing lap times and data in a 100% customizable way: just choose your data and create your pages displaying up to 4 fields each.

The "RPM and Lap Time" page layout is also available to display RPM Graph, Lap Time and two channels of your choice.

A key-data summary is available at the end of each session: you can also see a list of all the laps of the session, with their times, min/max speed and min/max RPMs.

# Backlight available in seven colors

The screen can be backlighted in one of the seven available colors. The incorporated light sensor makes brightness and contrast ideal in all light conditions.

# **Technical Specifications**

268x128 pixels 7 configurable RGB colors Yes 5 RGB configurable 4 configurable Fully configurable Anodized Aluminum Metallic 127.8x82x22.2mm 380g IP65

# DASHES

# FORMULA STEERING WHEEL 3

- Display resolution: 268x128 pixel
- Backlight: seven configurable RGB colors
- Ambient light sensor
- Five RGB LED configurable shift lights
- Four configurable alarm LEDs

Fully configurable display pages
 Dimensions: 270x183x67mm
 Waterproof IP67



# Specifically designed for Formula and Sports Cars

The Formula Steering Wheel 3 has been specifically designed for Formula and Sports cars. It offers the opportunity to visualize in real time all the information acquired by EVO5 or EVO4S logger - or by a "bridge" connected to your ECU - in a typical "racing" look.

# Easy and immediate readability

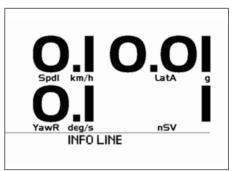
The new wheel features a wide 268x128 pixel graphical display. The screen can be backlighted in seven different colors. The incorporated light sensor makes brightness and contrast ideal in all light conditions.



# All the data you wish, with your preferred layout

The display pages show lap times and data in a 100% customizable way: just choose your data and create your pages displaying up to 4 fields each.

The "RPM and Lap Time" page layout is also available to display RPM Graph, Lap Time and two channels of your choice.



Lap	Best Lap	RPM	kmh	TZ
7	01.04.06	6756 3309	193.0 64.7	90 86
9	01.05.07	6864 3386	193.6 64.6	88 85
12	01.06.22	6832	194.2	86

# Recall your session highlights

A key-data summary is available at the end of each session: you can also see a list of all the laps of the session, with their times, min/max speed and min/max RPMs.



# Fully configurable shift lights and alarm LEDs

The individually configurable RGB LED shift lights allow to choose color and value thresholds for their activation. In addition, they can also be configured to show

your best lap/split time or monitor RPM level. Alarm LEDs are configurable as well, in order to turn them on/off depending on the values you selected and their thresholds. The Formula Steering Wheel 3 also features switch buttons to remote the desired functions among the options available in your car, like speed limiter, traction control, neutral, etc.

Switch buttons for external

functions

Being electrically isolated from the others, each button operates autonomously.



# The optional paddle shifts

Display
Alarms LEDs
Shift Lights
Display pages
BackLight
Display Pushbuttons
User Pushbuttons
Chassis
Finishing
Paddleshift SX-DX
Dimensions
Weight
Waterproof

Formula Steering Wheel 3 features optional paddle shifts to provide a better driving experience, facilitating manual gear changes.

# **Technical Specifications**

Graphical
4 RGB freely configurable
5 RGB freely configurable
Up to 8 freely configurable
White
4
4
Anodized Aluminum
Hand-sewn shammy leather
Optional
270x184x48 mm
1.400g
IP65

## **KART SYSTEMS**

# MYCHRON5

 Integrated GPS
 Wide display with configurable multicolor backlight

- Graphical display resolution
- Completely configurable pages
- Calculated Gear Number
- 2 freely configurable RGB Alarm LEDs
- 5 freely configurable RGB ShiftLight LEDs
- Glass fiber reinforced nylon
- Metallic pushbuttons
- Rechargeable Lithium Iones Battery
- WiFi connection
- Compatible with MyChron4 add-ons
- Waterproof IP65



# The most precise and reliable GPS ever

MyChron5 integrated GPS samples lap times as well as speed, position on track and acceleration... with a reliability simply not comparable to traditional tools and even with previous GPS systems.

The system adds to the GPS satellite's signal the Global Navigation Satellite (Glonass) system signal: an average of almost twenty satellites working in conjunction, MyChron5 GPS guarantees absolute precision. MyChron5 GPS can recognize the finish line



1022\*

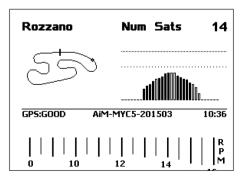
10500

MYCHRON5

1:00.57

coordinates of hundreds of kart tracks all over the world. Opening Race Studio 3 software you will see the huge list of tracks included in the AiM database: you will be able to create your own collection, adding/removing tracks.

So, immediately after switch-on, MyChron5 GPS will determine its position, identify the track and start loading start/finish line coordinates and start sampling lap, predictive and split times.



1050C EGT 1:00.5

# **Completely configurable** pages

Define as many pages as you wish, showing graphic bars or just digits, via software or directly on your system. In case your kart is a shifter kart, you can decide to show the gear number, automatically calculated in a few hundredths of meters while you are driving.

ShiftLight and Alarm LEDs **Ambient Light Sensor** 

Five RGB shift lights can be configured for each gear, choosing LED color and RPM threshold values which will turn them on/off. They also allow RPM monitoring in a glance. Even alarms are managed in a very flexible way: you choose the situation that generates the alarm, the LED behavior (blinking frequency and color) when the alarm appears and the conditions for its switch-off.

MyChron5 provides optimum viewing in several lighting conditions: the display brightness is automatically adjusted according to the environment light.



WiFi connection

Download your data to your PC, look at the OnLine measures, upgrade your firmware, transmit parameters using WiFi connection.



The new Nylon chassis with metallic pushbuttons guarantees even more resistance to shocks and water.

screen and the wider display ensure great readability.











The anti-scratch non-reflecting polycarbonate

## **Rechargeable Lithium** Battery

No problems with traditional batteries anymore: MyChron5 is powered by a dedicated rechargeable - and removable - lithium battery. It is long-lasting (about 10 hours duration) and easy to recharge, placed on its magnetic basement connected to the power adapter. The usual external power connection is also available.

# MyChron5 2T

Like its predecessor, MyChron5 2T gives the chance to control two engine temperatures instead of one, coming from thermocouples or thermoresistors.

# **Compatible with** MyChron4 add-ons

Adding new modules you will get all the additional information you need:

#### LCU-One

Perfectly tuning your engine carburetion.

#### **Mychron Expansion**

The channel multiplier that permits to check when you brake and accelerate, as well as Power Valve behaviour.

#### Smartvcam HD

For professional videos with real-time data overlayed.





Lambda Controller

MyChron Expansion




#### - GPS integrated - RPM - Temperature - Lap time

- Inertial Platform - WiFi connection to PC - Memory - Display resolution - Backlight - Alarm - ShiftLights - Battery - Battery duration - Battery charger - Body - Dimensions - Weight - Analysis software

# **Technical Specifications**

10 Hz GPS Up to 25.000 RPM Thermocouple/Thermoresistence GPS based (included) Optical or Magnetic receiver (optional) For steering wheel position (included) Yes 4 GB - more than 3.000 hours of continuous logging 268x128 pixel Multicolor, freely configurable 2 freely configurable RGB LEDs 5 freely configurable RGB LEDs Rechargeable 3 A Lithium Ion Up to 10 hours Included Glass fiber reinforced nylon 137x88,4x29mm 390g battery included

Freely downloadable Race Studio 3



# MYCHRON EXPANSION

Sampling frequency 10Hz
 Dimensions 127x24x33 mm
 Weight 194g



### **MyChron Expansion**

MyChron Expansion channel multiplier improves MyChron5 and MyChron5 2T (and also MyChron4 and MyChron4 2T) performance, thanks to four additional channels and a further CAN bus connector. Through this last connector the systems can be connected to LCU-One Lambda controller and SmartyCam HD (and to GPS and Data key for MyChron4 systems). Thanks to its specific wirings, My-Chron Expansion powers the systems and their peripherals with an external battery, avoiding internal battery consumption. MyChron Expansion features four inputs to connect the systems to an equal number of additional channels.

All channels are easily configurable as analog through the system menu to sample data coming from:

Exhaust gas valve position sensor (very important to understand at which RPM value the exhaust port opens)
Wheel speed sensor: the first input on the left can be configured also as digital input
No contact brake pedal position sensor
No contact throttle pedal position sensor (to know if and when to accelerate)
Brake pressure sensor



- Water temperature or cylinder head temperature (PT100 thermo-resistor only)
- Steering angle potentiometer (to highlight over/under steering situations)
- Brake pedal potentiometer
- Throttle pedal potentiometer

MyChron Expansion is a complete, value-for-money instrument for professional kart analysis.

# Warning: MyChron Expansion DOES NOT support gear calculation.

# **KART SYSTEMS**

# **TYRE TEMPERATURE** SENSOR KIT

- Connection to MyChron5 via IR Temperature Controller Output signal 0-5V
   Field of View 35° Temperature range -20°/120°C IR temperature controller dimensions: 127.6 x 32 x 39 mm Sensor dimensions: 26.6 x 17.2 mm Sensor cable lenght: 250 mm
- IR temperature controller cable lenght: 400 mm



## Tyre temperature sensor

The Tyre Temperature sensor has been speci-To be used on karts, the sensor needs a dedicated Infrared Temperature Controller device. fically designed to measure the surface temperature of tyres, providing important info for chassis tuning, tyre exploitation, and driver behaviour. It can be connected to MX series or EVO series analog inputs directly or via Channel Expansion.

The sensor, with a 35° Field of View, measures temperatures between -20°C and 120°C and provides a 0-5V output signal.





# Kit for karts

### **KART SYSTEMS**

# **MYCHRON5 STEERING WHEEL**

Diameter 340mm Weight 600g Colors: red/black and black 3 and 6 holes version Colors: red/black and black Anodized aluminum chassis Finishing Koram Nabuk + shammy leather



MyChron5 Steering Wheel is the ideal complement for your newest MyChron5. Light-weighted and ergonomical, it allows you to put your MyChron5 in the best position: right in front of vou.

You will be able to fully discover the power of MyChron5, watching all your data in a glance while keeping the best driving precision.

Designed with flat bottom and curved top, MyChron5 Steering Wheel is made of an anodized aluminum frame covered by chamoised leather: the Nabuk covering on sides has been added to maximise grip, bringing the total control of the kart in your hands.

Available in two colors (red/black or black) with 3/6 holes, the MyChron5 Steering Wheel has been designed to fit all types of kart.

MyChron5 installation is easy and immediate with the bracket included in the kit.





MyChron5 Oval Steering Wheel has been specifically designed for oval karts: its shape allows a perfect view of the track and MyChron5 is placed in the best position to keep data available at a glance.

With its perfect grip - due to finger grooves rugged and ergonomic, MyChron5 Oval Steering Wheel is a balanced mix of nice design, powerful feeling and top technology.

#### Safety is a primary goal

The outer rim has been designed without edges, to avoid any problem in case of accident.

#### Maximum comfort

Differently from traditional aluminum/steel steering wheels, its polyurethane softness minimizes the effect of vibrations on the hands.

Easy to install

- Resistant to all weather conditions
- Jet-washable without any problem

# **KART SYSTEMS**

# OVAL **STEERING WHEEL**

Diameter 360mm Weight 700g color black and black Anodized aluminum + polyurethane

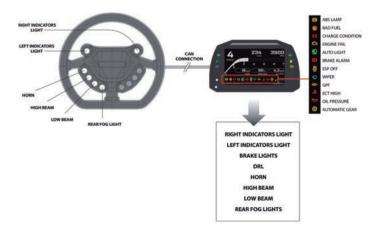
# **OEM PRODUCTS**



# **OEM Products**

We have been involved in the development and production of a specifically dedicated Dash Controller and in the electronic inside the Steering Wheel of the new, Dallara Stradale, the first Street legal car produced by the ments. famous brand.

In this application, the dash MXsl is a multifunction electronic device, that absorbs the different features of Dash, Datalogger and Power Device Unit. Beside the normal functions related to the sensor and, in dependence of the defined Analog/Digital Inputs and the High Power Digital Outputs, it manages also the Suspension








Controller Tractive and transmits commends to the ECU for changing its behavior. Some dedicated pages have been specifically designed, in accordance with Dallara require-

The Steering Wheel features 10 enlighted pushbuttons and two paddleshifts.

The brightness of the pushbuttons depends upon the light level measured by a dedicated configuration, may give a feedback of the command.

























DTM



**E** 

















































# Not Sure What System You Need ?

# Send us your requirements and we will send you options and prices by email



www.aimtechnologies.com

www.aimshop.com